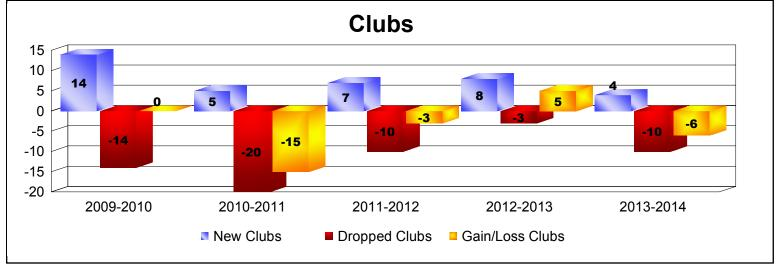
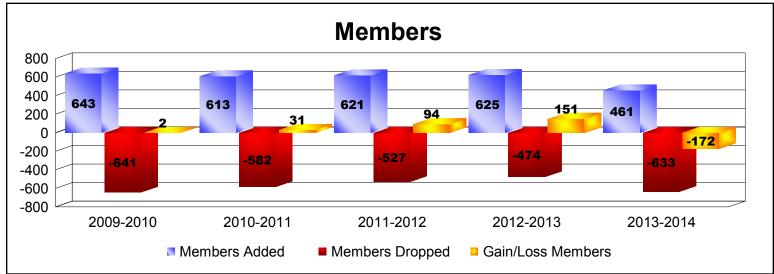
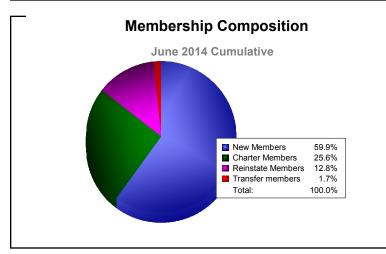
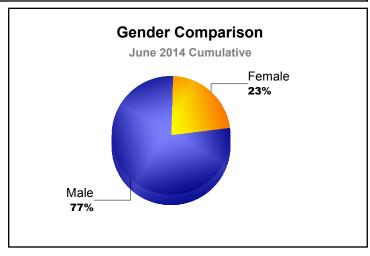
District 322C1 As of June 2014 Cumulative

Year	New Clubs	Dropped Clubs	Gain/ Loss Clubs	New Members	Charter Members	Reinstate Members	Transfer Members	Total Member Added	Total Members Dropped	Gain/ Loss Members
2009-2010	14	-14	0	257	341	42	3	643	-641	2
2010-2011	5	-20	-15	441	113	55	4	613	-582	31
2011-2012	7	-10	-3	384	192	44	1	621	-527	94
2012-2013	8	-3	5	335	233	55	2	625	-474	151
2013-2014	4	-10	-6	276	118	59	8	461	-633	-172
Average	8	-11	-4	339	199	51	4	593	-571	21









MBR0065 Page 1 of 1 9/2/2014 12:30:25PM